



# **ONT-600 Multiport Test Module (MTM)**

# ONT-601 MTM Stand-Alone Configuration and MTM Plug-in Module for ONT-603/606/612



Key Benefits

- All-in-one solution for testing L1 to L3 at 155 Mbps to 11.3 Gbps rates
- Reduce CapEx with high port density and a comprehensive feature set
- Maximize efficiency and minimize test time with multiuser, multiport capability
- Maximize value with broad Ethernet, OTN, Fibre Channel, and SONET/SDH protocol coverage
- Complex traffic generation, deep analysis, and advanced error/alarm insertion ensure optimal system performance
- Terminal, Intrusive Through, and Nonintrusive Through connectivity modes ensure complete test coverage

# Applications

- Validating Carrier Ethernet
- System verification testing
- Client generation to fully load/ analyze 40G and 100G systems
- Network element production testing
- 155 Mbps-11.3 Gbps traffic loading

### Compliance

- CE Mark
- OTN ITU-T G.709
- LAN/WAN IEEE 802.3
- SONET Telcordia GR-253-Core
- SDH ITU-T G.707
- Safety CSA Certificate of Compliance

To meet the need for increasing bandwidth demand, network equipment manufacturers (NEMs) are building higher port density into their network elements and, therefore, require an increasing number of test equipment ports with minimal budget. The revolutionary design of the JDSU ONT-600 Multiport Test Module (MTM) provides unparalleled value with support for multiple protocols, Layers 1 to 3, and unmatched port density for 155 Mbps to 11.3 Gbps rates.\* These unique benefits reduce CapEx and OpEx by eliminating the need to purchase, manage, and maintain multiple tests sets to perform these functions.

The MTM supports multiport testing with four small form pluggable port banks consisting of an SFP for lower rates and an XFP for 10G rates. Each port bank supports one test, enabling up to four concurrent test sessions. This flexibility enables each user to generate/analyze traffic over a broad range of protocols and line rates.

The MTM also provides unparalleled value with comprehensive protocol coverage that includes the optical transport network (OTN), Gigabit Ethernet (GigE)/ 10 GigE local area network (LAN), Fibre Channel (FC), and synchronous optical/ synchronous digital hierarchy (SONET/SDH) technologies. It enables generating, analyzing, and selectively erroring protocol-based and unframed test traffic. For OTN testing, users can configure OTN framed clients as LAN, SONET/SDH, ODU0, ODUflex, or bulk payloads. Full client signal features are maintained when wrapped in OTN. Standard connectivity options supported while connected to a device under test are Terminal, Intrusive Through, and Nonintrusive Through modes.

The MTM is available as a stand-alone configuration or a hot-swappable plug-in module. The stand-alone configuration is a compact, stackable 1-RU form factor known as the ONT-601 MTM-4s4x. The plug-in MTM is for use in the ONT-603/606/612 chassis series and enables scalability of up to 48 XFP/SFP test ports within an ONT-612 chassis.

\*Hardware ready for 10 Mbps to 11.3 Gbps testing.

# 2

# Capabilities

#### **Optical Interfaces**

The optical interfaces are based on XFP and SFP pluggable optics.

## **Unframed Testing**

All available rates are offered with unframed pattern and BERT capabilities. These functions are useful especially for qualifying components and DWDM links.

- Unframed BERT at 17 different rates: 155.52 and 622.08 Mbps, and 1.063, 1.25, 2.125, 2.488, 2.666, 4.25, 8.5, 9.953, 10.313, 10.519, 10.709, 11.049, 11.095, 11.270, and 11.318 G
- Unframed patterns: PRBS 2<sup>31</sup>-1, 2<sup>23</sup>-1, 2<sup>15</sup>-1, 2<sup>11</sup>-1, 2<sup>7</sup>-1 and inverted, PRBS 2<sup>31</sup>-1 IEEE, DW 32 bits, square wave (Tx only), repeating ones/zeros editable 4 to 11 bits

#### OTN OTU2/OTU1 Testing

OTN OTU2/OTU1 testing supports OTU2/OTU1 applications including overclocked OTU2 rates for signal generation and analysis with deep signal manipulation (alarm, error, overhead), forward error correction (FEC) generation and analysis. Also supports comprehensive ODU multiplexing (ODU0, ODUflex, ODU1, and ODU2) with multistage multiplexing.

- · Standard and overclocked OTU2 rates
- Bulk and fully structured clients; LAN, SDH/SONET
- Supports all TCM layers
- Transfer delay and service disruption tests
- · Overhead byte multiframe sequence capture
- Client offset stuffing control
- ODU0 with GE and SDH/SONET clients

# **GFP** Testing

The GFP functionality encapsulates Ethernet MAC into ODU0 with implementation in accordance with ITU-T G.7041 and G.707.

- · Generation and analysis of GFP frame types
- Core header processing
- · Payload-type header processing
- Error and alarm processing
- · LAN Layer 2/3 traffic with full feature set

#### **GE and 10 GE LAN Testing**

Testing covers the generation and analysis of PCS and MAC/IP Layer traffic. Testing on GE and 10 GE can be a native line interface or a client signal mapped into OTN.

- Layer 1 BERT and Layer 2/3 traffic
- · PCS-layer testing with dynamic block errors and coding statistics
- VPLS and MAC-in-MAC Ethernet frame formats
- Up to 256 traffic flows and independent receiver filters,
- 16 independent traffic profiles
- Real-time QoS, service disruption, and packet jitter analysis per flow
- IPv4, IPv6, VLAN/Q-in-Q, MPLS, TCP, UDP frame structures
- RFC 2544 suite

# 1/2/4/8/10 G FC Testing

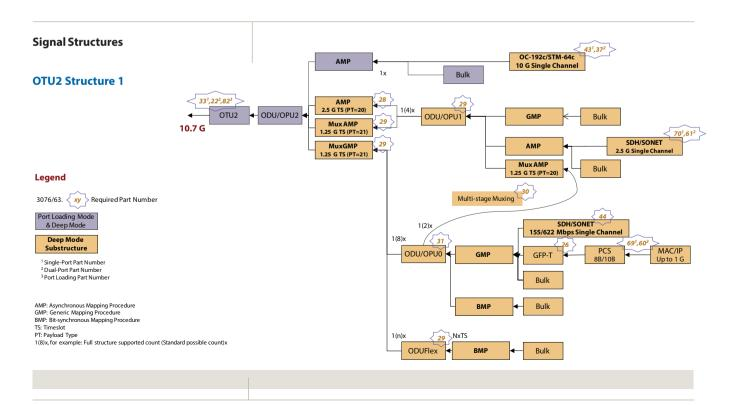
Testing covers the generation and analysis of PCS- and FC-2-layer traffic.

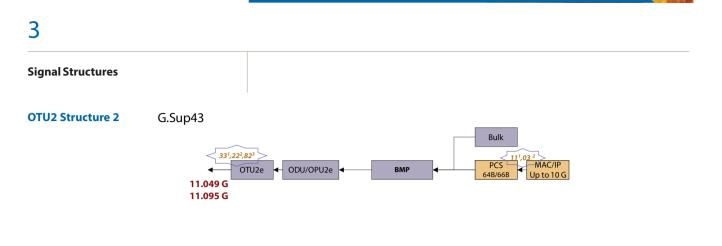
- Features at the 10 G PCS layer are the same as 10 GE LAN
- Single stream with constant traffic, bursty traffic, and full bandwidth support
- Implicit flow control login
- Credit buffer support

#### SDH/SONET Testing

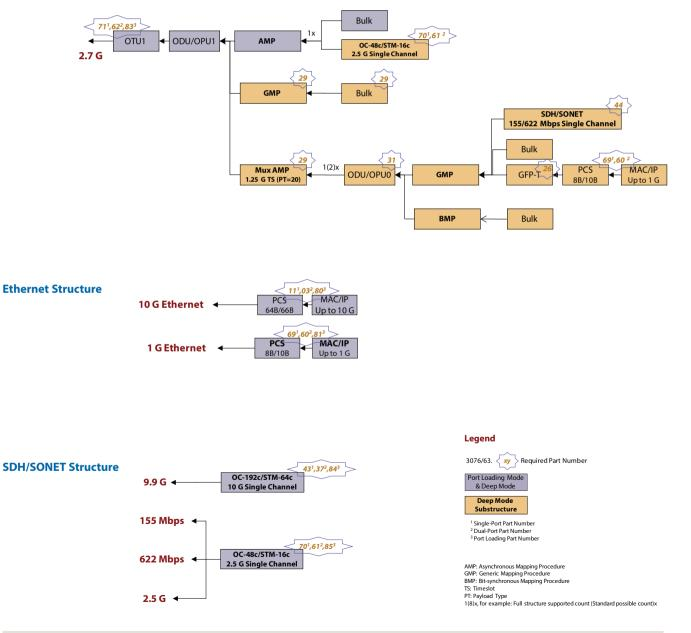
The SDH/SONET functionality includes mappings down to AU3/VC3 and STS 1 SPE and can be a native interface or a client signal for ODU0/1/2.

- Full SDH/SONET testing for STM-1/STM-4/STM-16/STM-64 and OC-3/OC-12/OC-48/OC-192 with mappings down to AU-3/AU-4, STS-1
- Dynamic error/alarm insertion including bursts
- · Full access to overhead bytes with byte capture
- Pointer sequence generation and analysis
- · Service disruption tests with high-level detail
- Performance monitoring ITU-T G.826/828/829

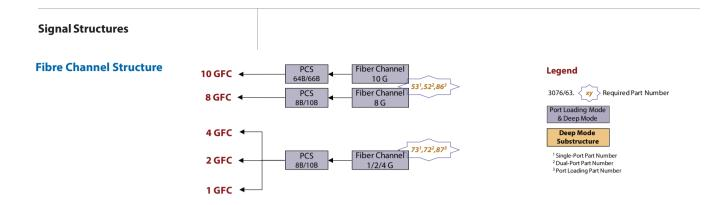




#### **OTU1 Structure**







# **Ordering Information**

Part Number	Description	
BN 3076/11	ONT-601 MTM	
BN 3076/60.11	MTM-4s4x Module for ONT-603/606/612	

XFP Port Softwar	re Description	
BN 3076/63.11	10 GigE LAN for MTM — Single Port	
BN 3076/63.03	10 GigE LAN for MTM — Dual Port	
BN 3076/63.80	10 GigE LAN for MTM — 4-Port Loading	
BN 3076/63.33	OTN 10.7/11.05/11.1 G for MTM — Single Port	
BN 3076/63.22	OTN 10.7/11.05/11.1 G for MTM — Dual Port	
BN 3076/63.82	OTN 10.7/11.05/11.1 G for MTM — 4-Port Loading	
BN 3076/63.43	OC192/STM-64 BERT for MTM — Single Port	
BN 3076/63.37	OC192/STM-64 BERT for MTM — Dual Port	
BN 3076/63.84	OC192/STM-64 BERT for MTM — 4-Port Loading	
BN 3076/63.53	8/10 G FC for MTM — Single Port	
BN 3076/63.52	8/10 G FC for MTM — Dual Port	
BN 3076/63.86	8/10 G FC for MTM — 4-Port Loading	
BN 3076/63.25	OTN 11.27/11.32 G for MTM	

SFP Port Software	Description
BN 3076/63.70	155 Mbps to 2.5 G SONET/SDH for MTM — Single Port
BN 3076/63.61	155 Mbps to 2.5 G SONET/SDH for MTM — Dual Port
BN 3076/63.85	155 Mbps to 2.5 G SONET/SDH for MTM — 4-Port Loading
BN 3076/63.71	OTU1 for MTM — Single Port
BN 3076/63.62	OTU1 for MTM — Dual Port
BN 3076/63.83	OTU1 for MTM — 4-Port Loading
BN 3076/63.69	1 G Ethernet for MTM — Single Port
BN 3076/63.60	1 G Ethernet for MTM — Dual Port
BN 3076/63.81	1 G Ethernet for MTM — 4-Port Loading
BN 3076/63.73	1/2/4 G FC for MTM — Single Port
BN 3076/63.72	1/2/4 G FC for MTM — Dual Port
BN 3076/63.87	1/2/4 G FC for MTM — 4-Port Loading

Deep Mode Software	Description	
BN 3076/63.26	GFP-T for MTM	
BN 3076/63.29	OTN Multiplexing — Enhanced for MTM	
BN 3076/63.31	ODU0 for MTM	
BN 3076/63.28	OTN Multiplexing OTU2 for MTM	
BN 3076/63.30	OTN Multistage Multiplexing for MTM	
BN 3076/63.32	OTN ODUflex for MTM	
BN 3076/63.44	SDH/SONET Client in ODUO for MTM	
XFP Optics	Description	
BN 3076/96.20	XFP Optics 850 nm for MTM	
BN 3076/96.21	XFP Optics 1310 nm for MTM	
BN 3076/96.22	XFP Optics 1550 nm for MTM	
SFP Optics	Description	
BN 3076/96.25	SFP Optics 850 nm for MTM	
BN 3076/96.26	SFP Optics 1310 nm for MTM	
BN 3076/96.27	SFP Optics 1550 nm for MTM	
Accessories	Description	

Accessories	Description	
BN 3076/96.03	ONT-601 MTM Hard Carrying Case	

# **Test & Measurement Regional Sales**

NORTH AMERICA	LATIN AMERICA	ASIA PACIFIC	EMEA	www.jdsu.com/test
TOLL FREE: 1 855 ASK-JDSU	TEL: +1 954 688-5660	TEL: +852 2892 0990	TEL: +49 7121 86 2222	
(1 855 275-5378)	FAX: +1 954 3454668	FAX: +852 2892 0770	FAX: +49 7121 86 1222	